

KRITI INDUSTRIES (INDIA) LIMITED

BRILLIANT SAPPHIRE, 801-804, 8th FLOOR, PLOT NO. 10, SCHEME 78-II, VIJAY NAGAR, INDORE - 452 010 (M.P.) INDIA. PHONE No.: (+91-731) 2719100. REGD. OFF.: "MEHTA CHAMBERS", 34, SIYAGANJ, INDORE - 452007 Phone: (+91-731) 2540963 E-mail: info@kritiindia.com Website: http://www.kritiindia.com

CIN: L25206MP1990PLC005732

KIIL/SE/2022-23

14th November, 2022

To, National Stock Exchange of India Limited Exchange Plaza, C-1, Block G Bandra Kurla Complex, Bandra (E) Mumbai – 400051 Symbol – KRITI To, BSE Limited Phiroze Jeejeebhoy Towers, Dalal Street Mumbai 400001 Scrip Code – 526423

Subject: Regulation 30 - Earning Presentation

Dear Sir/Madam,

Pursuant to regulation 30 of Securities and Exchange Board of India (Listing Obligations and Disclosure Requirements) Regulations, 2015 the earning presentation as on Q2-FY23 of our company is attached herewith. The same is also been placed on the website of the Company.

Request you to kindly take this communication on record.

Thanking you

Yours faithfully For, **Kriti Industries (India) Limited**

Pankaj Baheti Company Secretary & Compliance Officer

Encl: As above



Company Overview



Kriti Industries (India) Ltd. (KIIL) was incorporated in 1990 and got listed on BSE in 1994.

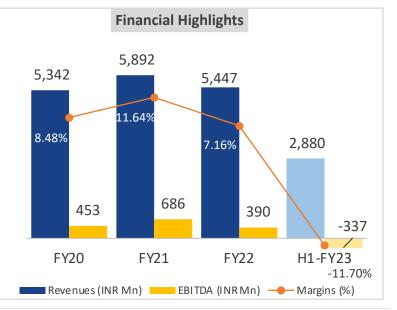
The company is headquartered out of Indore, Madhya Pradesh, and the manufacturing facility is located at Pithampur, Madhya Pradesh.

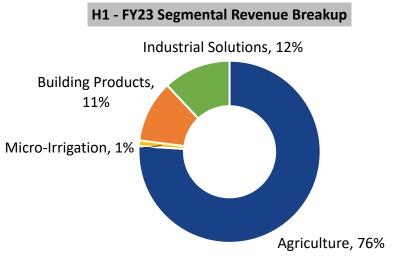
Kriti manufactures premium quality piping products and solutions, accessories, gas pipes, telecom ducts, submersible pipes and casing pipes which are used in applications of potable water supply, irrigation, building construction and infrastructure.

The company's products are sold under the "Kasta" brand, which is well known in Central India for consistency, quality and service.

A strong distribution network with over 400+ dealers spread across 16 of the high growth states in India.

Strategic manufacturing location at Central India near Indore as it is equidistance from large consumer markets like Maharashtra, Gujarat, Rajasthan, Telangana, and Andhra Pradesh.





Manufacturing Facility



KIIL has state-ofthe-art facilities with 22 extrusion lines for PVC pipes, 14 extrusion lines for HDPE & Drip, 25 Injection moulding machines

The plant is the largest singlelocation polymer pipe manufacturing plants in India with a total capacity of 1,37,880 TPA Sector wise capacities:

Agriculture 1,01,960 MTPA

Industrial Solutions 26,575 MTPA

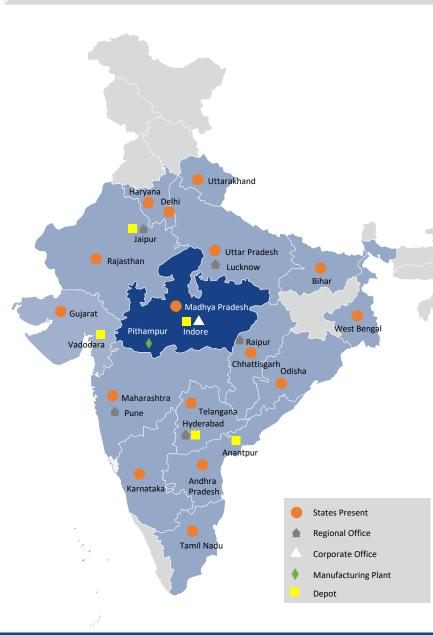
Building Products 6,645 MTPA

Micro Irrigation 2,700 MTPA

Superior technology in Extrusion & Injection Moulding, form a solid base to provide the best quality products to its customers. The plant has various certifications including ISO 9001:2015, ISO 14001:2015 and ISO 45001:2018 and over 17 Bureau of Indian Standards (BIS) licenses for different product categories

Automated Material compounding system is established for the production of PVC pipes with International Standards QMS and product compatibility

Distribution Model



The "Kasta" brand enjoys majority market share in Madhya Pradesh and also has a strong presence in Rajasthan and Maharashtra.

Kriti has 490 dealers for its distribution of Agriculture, micro-irrigation products and building products.

The company also sells customized products to large public and private industrial clients.

The retail sales account for over 82% of revenues.

Key Strengths



Future Growth Strategy



Increase capacity utilizations to enhance economies of scales and subsequently margins

Network expansion within the existing states and entry into new states

>Increase sale of Value-Added products

>Enhance presence in Industrial pipes

Product Portfolio

KIIL has transformed from a single screw extruder, for manufacturing polymer pipes and fittings company in a small shed, to a Largest Single location integrated fluid transmission products company both to retail and institutional business players





KEY FINANCIAL HIGHLIGHTS



Key Financial Highlights

Q2-FY23 Consolidated Financial Highlights



H1-FY23 Consolidated Financial Highlights



Key Operational Highlights



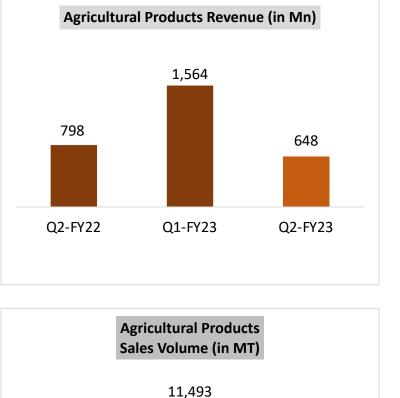
Q2-FY23 Operational Highlights

- Sales Volume grew 6% YOY from 7,995 MT to 8,451 MT, however there was decline of 7% in terms of value due to sharp decline of PVC prices
- Profits of polymer Industry have been affected in 1st half of FY 2023 due to continued fall in PVC resin prices from April'22 of INR 141/kg to INR 88/kg as on 30th Sep'22
- Occurrence of Fire Incident in Q1-FY23 in Pithampur Plant during peak business season led to inventory carried forwarded in Q2-FY23, which could not be liquidated due to lean season due to monsoons.

H1-FY23 Operational Highlights

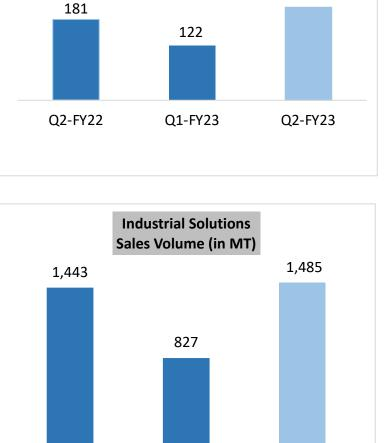
- The Company has registered an overall YOY growth of 12% and 8% in terms of volume and value respectively in H1-FY23.
- Building pipe segment delivered massive 50% YOY growth in 1st half.
- Capex of INR 30 Cr is undertaken to absorb an opportunity of foresee increase PVC resin demand in second half of the year.
- The sharp reduction in PVC prices has resulted in inventory losses but also have made products more affordable and further with good monsoon overall business sentiments of farmers have been improved. Therefore the Company foresee increase in overall demand during second half of the year and is fully geared to absorb this opportunity with existing and expanded capacities.

Quarterly Segmental Highlights



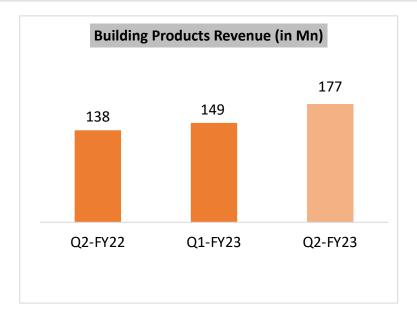
5,898

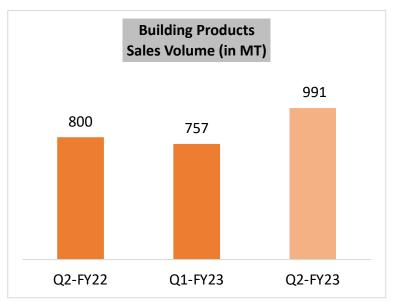
Q2-FY23



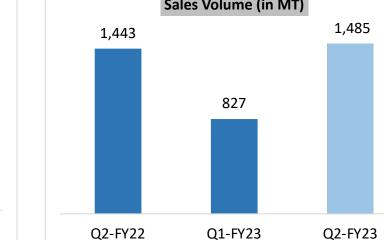
Industrial Solutions Revenue (in Mn)

208





Q2-FY22 Q1-FY23



Earnings Presentation | 11

5,681

Quarterly Consolidated Financial Performance

Particulars (In Mn)	Q2-FY23	Q2-FY22	Y-o-Y	Q1-FY23	Q-o-Q
Operational Income	1,044	1,127	(7.4)%	1,835	(43.1)%
Total Expenses	1,320	1,004	31.5%	1,895	(30.3)%
EBITDA	(276)	123	NA	(60)	NA
EBITDA Margin (%)	NA	10.91%	NA	NA	NA
Other Income	0	3	NA	32	NA
Depreciation	22	19	15.8%	22	NA
Finance Cost	39	32	21.9%	38	2.6%
Exceptional Item	0	-	NA	-	NA
Profit Before Tax	(337)	75	NA	(88)	NA
Тах	7	20	(65.0)%	3	NA
Profit After Tax from Continuing Operations	(344)	55	NA	(91)	NA
Profit/ (Loss) Before Tax from Discontinuing Operations	0	0	NA	0	NA
Тах	0	-	NA	-	NA
Profit/ (Loss) After Tax from Discontinuing Operations	0	0	NA	0	NA
Net Profit/ (Loss) for the Period	(344)	55	NA	(91)	NA
PAT Margin (%)	NA	4.88%	NA	NA	NA
Other Comprehensive Income	(1)	0	NA	0	NA
Total Comprehensive Income	(345)	55	NA	(91)	NA
Diluted EPS (INR)	(6.94)	1.11	NA	(1.84)	NA

Half Yearly Consolidated Financial Performance

Particulars (In Mn)	H1-FY23	H1-FY22	Y-o-Y
Operational Income	2,880	2,667	8.0%
Total Expenses	3,217	2,408	33.6%
EBITDA	(337)	259	NA
EBITDA Margin (%)	NA	9.71%	NA
Other Income	33	5	NA
Depreciation	44	39	12.8%
Finance Cost	77	66	16.7%
Exceptional Item	0	-	NA
Profit Before Tax	(425)	159	NA
Tax	10	40	(75.0)%
Profit After Tax from Continuing Operations	(435)	119	NA
Profit/ (Loss) Before Tax from Discontinuing Operations	0	58	NA
Tax	0	(1)	NA
Profit/ (Loss) After Tax from Discontinuing Operations	0	59	NA
Net Profit/ (Loss) for the Period	(435)	178	NA
PAT Margin (%)	NA	6.67%	NA
Other Comprehensive Income	(1)	1	NA
Total Comprehensive Income	(436)	179	NA
Diluted EPS (INR)	(8.78)	3.59	NA

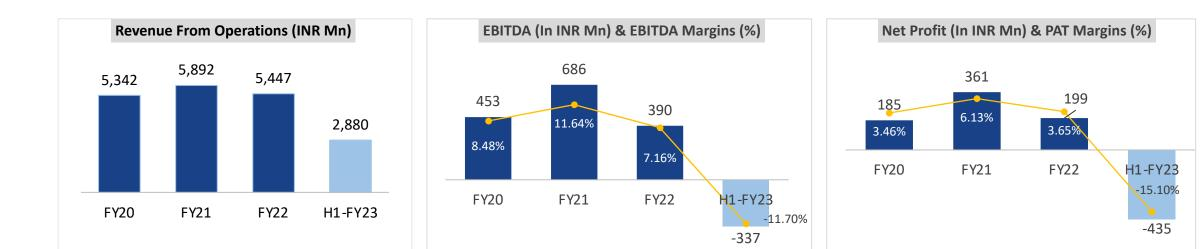
Historical Consolidated Income Statement (IndAS)

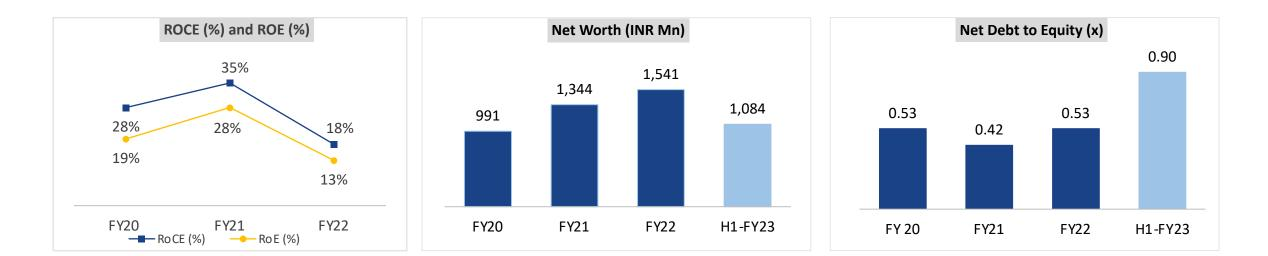
Particulars (In Mn)	FY20	FY21	FY22	H1-FY23
Operational Income	5,342	5,892	5,447	2,880
Total Expenses	4,889	5,206	5,057	3,217
EBITDA	453	686	390	(337)
EBITDA Margin (%)	8.48%	11.64%	7.16%	NA
Other Income	17	9	13	33
Depreciation	71	75	81	44
Finance Cost	173	110	141	77
Exceptional Item	12	-	(12)	0
Profit Before Tax	214	510	193	(425)
Тах	23	130	50	10
Profit After Tax from Continuing Operations	191	380	143	(435)
Profit/ (Loss) Before Tax from Discontinuing Operations	(6)	(23)	55	0
Тах	-	(4)	(1)	0
Profit/ (Loss) After Tax from Discontinuing Operations	(6)	(19)	56	0
Net Profit/ (Loss) for the Period	185	361	199	(435)
PAT Margin (%)	3.46%	6.13%	3.65%	NA
Other Comprehensive Income	2	-	(1)	(1)
Total Comprehensive Income	187	361	198	(436)
Diluted EPS (INR)	3.73	7.27	4.02	(8.78)

Historical Consolidated Balance Sheet (IndAS)

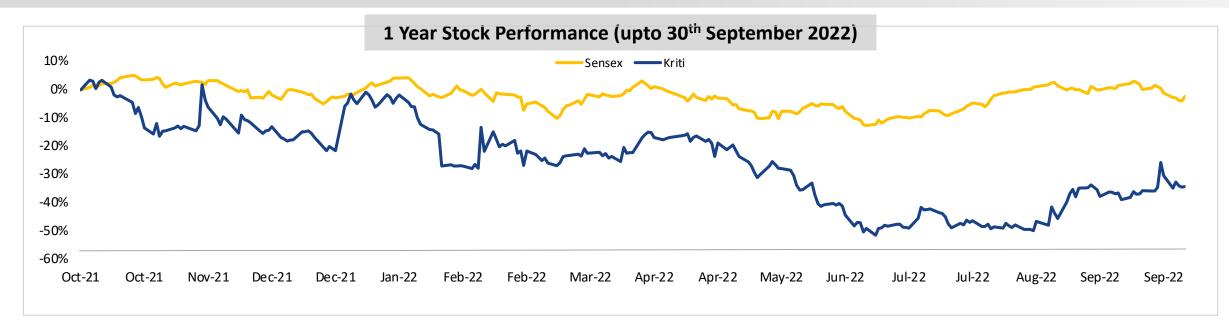
Particulars (INR Mn)	FY21	FY22	H1-FY23	Particulars (INR Mn)	FY21	FY22	H1-FY23
EQUITIES & LIABILITIES				ASSETS			
Equity				Non Current Assets			
Equity Share Capital	50	50	50	Property, Plant & Equipment	1,003	1,058	1,015
Other Equity	1,294	1,492	1,034	Capital Work-in-Progress	81	137	344
Total Equity	1,344	1,542	1,084	Other Intangible Assets	1	1	1
Non Current Liabilities				<u>Financial Assets</u>	-	-	-
Financial Liabilities						2	0
Borrowings	260	196	331	Investments	0	0	0
Lease Liabilities	30	29	28	Loans	-	-	-
Provisions	-	2	3	Other Financial Assets	32	23	21
Deferred tax liabilities (Net)	104	102	112	Other Non-Current Assets	-	-	-
Other Non Current Liabilities	28	32	36	Sub Total of Non-Current Assets	1,117	1,219	1,382
Sub Total of Non Current Liabilities	422	361	509	Current Assets			0
Current Liabilities				Inventories	1,617	2,066	1,549
Financial Liabilities				Financial Assets			
Borrowings	518	764	755	Trade Receivables	387	324	523
Trade Payables	1,124	1,272	1,667	Cash & Bank Balance	220	139	113
Other Financial Liabilities	1	1	2	Loans	75	22	26
Other Current Liabilities	137	117	75	Income Tax Assets		11	10
Provisions	28	18	12		-		
Current Tax Liabilities (Net)	6	-	0	Other Current Assets	214	309	501
Sub Total of Current Liabilities	1,814	2,172	2,511	Sub Total of Current Assets	2,513	2,871	2,722
Other advances received against assets held for sale	68	17	0	Property, Plant & Equipment held for Sale	18	2	-
TOTAL EQUITIES & LIABILITIES	3,648	4,092	4,104	TOTAL ASSETS	3,648	4,092	4,104

Kriti Industries (India) Limited

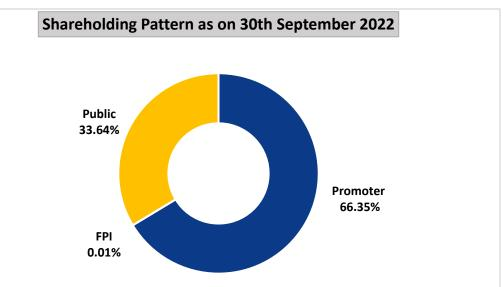




Capital Market Information



Price Data as on 30 th September 2022	INR
Face Value	1.00
Market Price	90.25
52 Week High / Low	146.00/63.75
Market Cap (INR Mn)	4,476.72
Equity Shares Outstanding (Mn)	49.60
1 Year Avg. Trading volume ('000)	86.12



Kriti Industries (India) Limited

No representation or warranty, express or implied, is made as to, and no reliance should be placed on, the fairness, accuracy, completeness or correctness of the information or opinions contained in this presentation. Such information and opinions are in all events not current after the date of this presentation. Certain statements made in this presentation may not be based on historical information or facts and may be "forward looking statements" based on the currently held beliefs and assumptions of the management of Kriti Industries (India) Limited, which are expressed in good faith and in their opinion reasonable, including those relating to the Company's general business plans and strategy, its future financial condition and growth prospects and future developments in its industry and its competitive and regulatory environment.

Forward-looking statements involve known and unknown risks, uncertainties and other factors, which may cause the actual results, financial condition, performance or achievements of the Company or industry results to differ materially from the results, financial condition, performance or achievements expressed or implied by such forward-looking statements, including future changes or developments in the Company's business, its competitive environment and political, economic, legal and social conditions. Further, past performance is not necessarily indicative of future results. Given these risks, uncertainties and other factors, viewers of this presentation are cautioned not to place undue reliance on these forward-looking statements. The Company disclaims any obligation to update these forward-looking statements to reflect future events or developments.

This presentation is for general information purposes only, without regard to any specific objectives, financial situations or informational needs of any particular person. This presentation does not constitute an offer or invitation to purchase or subscribe for any securities in any jurisdiction, including the United States. No part of it should form the basis of or be relied upon in connection with any investment decision or any contract or commitment to purchase or subscribe for any securities. None of our securities may be offered or sold in the United States, without registration under the U.S. Securities Act of 1933, as amended, or pursuant to an exemption from registration there from.

This presentation is confidential and may not be copied or disseminated, in whole or in part, and in any manner.

Valorem Advisors Disclaimer:

Valorem Advisors is an Independent Investor Relations Management Service company. This Presentation has been prepared by Valorem Advisors based on information and data which the Company considers reliable, but Valorem Advisors and the Company makes no representation or warranty, express or implied, whatsoever, and no reliance shall be placed on, the truth, accuracy, completeness, fairness and reasonableness of the contents of this Presentation. This Presentation may not be all inclusive and may not contain all of the information that you may consider material. Any liability in respect of the contents of, or any omission from, this Presentation is expressly excluded. Valorem Advisors also hereby certifies that the directors or employees of Valorem Advisors do not own any stock in personal or company capacity of the Company under review.

For further details, please feel free to contact our Investor Relations Representatives:

WALOREM ADVISORSMr. Anuj Sonpal
Valorem Advisors
Tel: +91-22-49039500
Email: kriti@valoremadvisors.com